





K.Silver i



SPACIOUS A-CLASS INTERIOR LAYOUTS 100% WOOD-FREE EXQUISITE ITALIAN STYLE & DESIGN



Models

Max Berth



"...This stylish A-Class from Mobilvetta offers striking Italian design and a feeling of quality inside and out, all at a very reasonable price."

KSilver 186

Sarah Wakely , Editor, Practical Motorhome

K-Silver i 2019

\bigoplus Key Features & Benefits



Fiat Euro 6 Chassis 130bhp Engine with 6 speed gearbox

Ensuring a comfortable driving experience. With a Fiat Comfortmatic automated gearbox available as a cost option.



'Space-Saving' Drop Down Bed

The expert designers at Mobilvetta have included manual space saving drop down beds in the K-Silver i range.



Appealing Functionality

The designers at Mobilvetta have used their design expertise to create the K-Silver i motorhome range; where elegant design meets practical functionality.



Swivel Seats With Double Armrest and Integrated Belt

Make your way to your holiday in ultimate comfort and enjoy the added functionality of swivelling cab seats.



Cab Air Conditioning & Cruise control

Drive with ultimate comfort thanks to the inclusion of cab air conditioning. Perfect for those longer summer journeys away.



Integrated DRL lights.

Improving the visibility of your Mobilvetta motorhome in bright, daytime conditions, all K-Silver i models come with stylishly integrated daytime running lights.



Centralised Locking Cabin/Body with Remote Control

Enjoy the added convenience of centralised locking of the motorhome cab and body.



Innovative Storage Facilities

The K-Silver i range features a number of innovative interior and exterior space saving storage opt ions.



Drivers Pack; ESP inc Traction Control Plus, Hill Hold Assist and Hill Descent Control

Your Mobilvetta features sophisticated control technologies which can be operated from the cabin easily and quickly.



Truma Combi Gas Space & Water Heating System

Enjoy twice the comfort with Truma Combi 4: space and water heater in one appliance. This saves space and weight in your motorhome



Entrance door with window, blind, integrated dustbin and pleated sliding mosquito net.

Enter your vehicle with style, every model features a high quality and practical entrance door.



iTech Insulating Technology with 100% Wood Free Construction

Built using iTech insulating technology, the range is constructed 100% wood free giving a waterproof, heat insulating and stable A Class motorhome.

$igodoldsymbol{ heta}$ Specification

DRIVE

- Fiat Ducato x290 2.3L
 130bhp Euro 6 chassis with six speed gearbox and LED daytime running lights
- Fiat Comfort-matic automated gearbox (optional)
- Fiat Bluetooth Radio with steering wheel control
- Ergonomic swivel captain style cab seats
- Manual cab air conditioning
- Electric & heated wing mirrors
- Drivers pack: Cruise control
 Traction Plus ESP Hill assist - Hill descend Driver
 & passenger air bags
- 16" Alloy wheels
- Pleated cab blinds

PRACTICAL

- 120L Fresh water tank.
- 110L Waste water tank
- Truma Combi 4 gas space
 & water heating system
- Control panel for lighting/water levels/battery and temperature control (not touchscreen)
- Flyscreens and blinds on all habitation windows
- Heki rooflights with blind & flyscreens
- Internal underfloor storage
- Manual drop down beds
- TV bracket
- Awning light
- Two rear forward facing seats with lap & diagonal belts

HABITATION

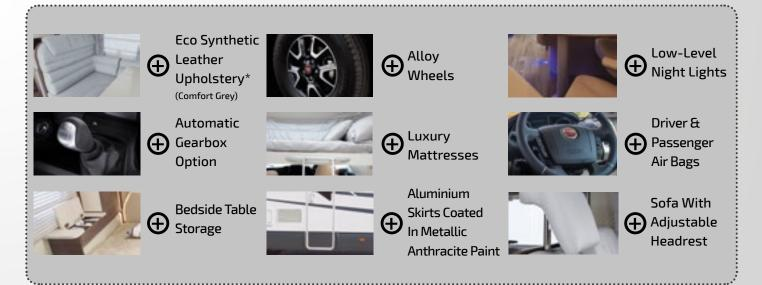
- 12v 220v and TV sockets
- Mosquito net for entrance door
- Heavy duty entrance door with window, blinds/flyscreen and integrated dustbin
- Storage for 2 x gas bottles
 - Ambient LED Lighting throughout
 - Spacious wardrobe
 - Luxurious Comfort Grey eco synthetic leather* upholstery with fire retardant treatment
 - iTech insulation technology with 100% wood free construction.
 - 12cm luxury mattresses
 - Spacious rear garage with easy access and aluminium flooring

• KITCHEN

- 150L Three-way fridge & freezer compartment
- Three burner gas cooker
- Dometic gas oven/grill
- Multi functional chopping board
- Brushed chrome sink
 with mixer tap
- Slide out larder style cupboard

BATHROOM

- Large separate shower
 with frosted door
- Vanity unit with toothbrush & soap holder
- Towel rail and toilet
 roll holder & brush
- Sunroof 28x28cm
- Chrome steel storage shelves and towel rail



*Eco Synthetic Leather is made of 50% Polyester, 30% Cotton and 20% Regenerated Leather.

⊕ Warranty



For full warranty details please visit:

www.marquisleisure.co.uk/warranty



K-Silver i





K-Silver i 56

FIAT Ducato X290

K-Silver i 59

FIAT Ducato X290

CHASSIS UPGRADES FREE 3650kg Upgrade (all models)

Chassis
Available Engines***
Diesel
Wheelbase (mm)
Maximum Permissible Mass (kg)
Total Mass In Run- ning order (kg) †
Max. User Payload (kg)
Max. Towing Capacity kg (braked) ††
Seats
Approved Belted Travel Seats (including driver)
Number of Berths
Rear Bed Size
Drop Down Bed Size
Swivel Cab Seats
Length (mm)
Height (mm)
Width (mm)
Rear Garage Aperture Size (mm) #

Ingines***	130 6 Speed 2.3L Multijet Automatic Option (+18kg)		130 6 Speed 2.3L Multijet Automatic Option (+18kg)	
Diesel	Euro 6		Euro 6	
lbase (mm)	4035		4035	
ssible Mass (kg)	3500	3650 (optional)	3500	3650 (optional)
ass In Run- order (kg) †	3160 3177	3165 3182	3160 3177	3165 3182
ayload (kg)	340 323	485 468	340 323	485 468
apacity kg braked) ††	2000		2000	
Seats	4		4	
lted Travel ing driver)	4		4	
r of Berths	4		4	
ar Bed Size	820mm x 1900mm / 2'8" x 6'2" 820mm x 1990mm / 2'8" x 6'6"		1600x1900mm 5'2"x 6'2"	
n Bed Size	1385mm x 1900mm 4'5" x 6'2"		1385mm x 1900mm 4'5" x 6'2"	
Cab Seats	STD		STD	
ngth (mm)	7400		7400	
eight (mm)	2890		2890	
/idth (mm)	2350		2350	
ear Garage ize (mm) #	910x1150		910x1150	



† IMPORTANT: The calculated weight is an estimation only. All the weights mentioned in this catalogue are according to the European Directive 1230/2012 and to the EN 1646-2 standard. The calculation of the weight includes; 90% of fuel in the tank, 1 gas bottle, 50 litre fresh water, 1 person to drive (75 kg), 10 kg luggage. All masses and weights are subject to a tolerance of +/-5% complying with the European Directive 1230/2012.
Bed sizes have been rounded to the nearest inch.
†† With this vehicle configuration it may be necessary to reduce the payload carried inside the van when towing to ensure the MTPLM and maximum axle loads are not exceeded. Please consult your sales representative for more detailed towing information.
***The optional Comfort-Matic gearbox on the Fiat chassis will increase the MRO by 18 kg and therefore reducing the user payload by the same amount.
Dimensions quoted are "aperture" height and width and interior garage dimensions may vary.

View The

eBrochure

The Maximum User Payload includes: a) conventional load (this is the allowance for passengers) b) essential habitation equipment (items of fluids required for safe and proper functioning of habitation equipment) c) optional equipment (items available from the manufacturer over and above the standard specification) d) personal effects (those items not effected by the above). Please take care to ensure that you have allowed for the masses of all the items you intend to carry in the motorhome e.g. Passengers, optional equipment, essential habitation equipment and personal effects, such as clothing, food, pets, sailboats, sports equipment etc. The weight of any additional accessories must be deducted from the payload, given that could mean the reduction of the number of passengers. It should be ensured not to exceed the maximum allowable loads on the shafts and technically permissible weight of the fully loaded vehicle.

Find Us On

Social Media

Watch The

Latest Videos

For More Information Please visit: www.marquisleisure.co.uk/ksilveri2019

Book A

Test Drive

N/

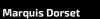
Find A

Centre

•







41-45 Old Wareham Road | Poole | Dorset| BH12 4QN T: 01202 738 777

Marquis Durham

Durham Road Birtley| Chester Le Street County Durham| DH3 2QZ T: 0191 492 2480

Marquis South Yorkshire

Rotherham Road | Dinnington | Sheffield South Yorkshire| S25 3RF T: 01909 565 222

Marquis Northants

The Causeway| Great Billing Northampton | Northants| NN3 9EX T: 01604 402 888


Marquis Devon

Lee Mill | Ivybridge | Nr Plymouth Devon| PL21 9EG T: 01752 892 977

Marquis Berkshire

Oxford Road Chieveley| Nr Newbury Berkshire | RG20 8RU T: 01635 248 888





Freephone Sales Hotline: 0800 026 77 77

www.marquisleisure.co.uk





from any of our 12 branches nationwide



The UK's largest dealer network

Marquis Sussex Eastbourne Road (A22)

Golden Cross| East Sussex BN27 4AN T: 01825 873 377

Marquis Lancashire

Riversway Leisure Village Chain Caul Road Docklands | Preston | Lancashire| PR2 2PD T: 01772 731 313

Marquis Suffolk

Farthing Road Sproughton | Ipswich | Suffolk | IP1 5AP T: 01473 747 675

Marquis Hampshire

Winchester Road Lower Upham Nr Southampton Hampshire| SO32 1HA T: 01489 860 666

Marquis Gloucestershire

Mill Avon Holiday Park Gloucester Road Tewkesbury| Gloucestershire GL20 5SW T: 01684 296 222

Marquis Surrey Station Approach Gomshall| Surrey| GU5 9NX T: 01483 203 335





This brochure is for guidance purposes only. Please be sure to check our full current and technical specifications with your retailer before placing your order. This brochure does not constitute an offer by Mobilvetta or Marquis. It's the continual policy of Fiat and Mobilvetta to seek to improve their vehicles in every way and so whilst every effort has been made to ensure the details set out in this brochure were correct at the time of going to press, they are unable to accept responsibility for discrepancies between these and subsequent models shown. Mobilvetta reserve the right to alter the specifications and price at any time without prior notice. Mobilvetta design its Motorhomes to provide a variety of potential uses for its customers. Each vehicle features the optimum storage, fluid, seating and sleeping capabilities. While the customer enjoys this potential, they have the responsibility to select the proper combinations of loads without exceeding the chassis weight capacities. Bedding and "dress" items shown in photography are used for illustrative purposes only and are not part of the vehicle specification. The End Of Life Vehicle Directive for Flat - please visit www.flatprofessional.co.uk/services/assistance/end-of-life-vehicle-collection. Please note that imperial conversions have been rounded to the nearest inch. Dimensions are based on vehicles with standard wheels. All weights and dimensions are subject to manufacturing tolerances and refer to standard specification models and do not include any options. Effective 1st December 2018. This literature supersedes all others.